


LED Downlight

DL191 / DL192



Introduction


SMD LED Down light adopts high lumen SMD LED, PC diffuser with even light output. Plastic coated aluminum housing with internal driver design; it is economical and practical downlight version. Dimmable driver shares great popularity by the excellent dimming effect.

Features

- Type A is concave and Type B is flat
 IP54 waterproof in front.
 Interchangeable CCT(3000/4000/5700k) with slide switch.
- Triac dimming.
- Compact design, built-in driver.

Application Areas

It is designed for general lighting applications in office, supermarket, shop, school, hotel, etc. It is also widely used for public areas, such as stairway, lobby, reception, corridors etc.





Technical Data Sheet

Code No.			DL192-3-10W	DL191-3-10W			
Dimension(mm)			Ø115*50.5	Ø115*44.5			
Cutout (mm)			Ø90-95				
Watt(W)			10W				
Rated Input Voltage(V)			AC230V				
Input Voltage(V)			AC200-240V				
LED Module Input			-				
Light Source			2835 SMD				
SDCM			<6				
CCT(K)			1-CCT: 3000K/4000K/5000K/5700K 3-CCT: 3000K + 4000K + 5700K				
CCT Selection DIP Switch			YES				
Luminous Flux (lm) ±5%	Non-DIM	1-CCT	-				
	DIM		660-720	660-720			
	Non-DIM	3-CCT	-				
	DIM	3-CC1	660-800	660-800			
CRI			≥80				
Beam Angle (°)			100°				
UGR			-				
LED Driver			Built-in				
Dimming Option			Triac				
Sensor			-				
Emergency Kits			-				
Electrical Class			Class I I				
Ingress Protection (IP Rating)		ng)	IP20 (for other part) / IP54 (only for the LED cover)				
Impact Resistance (IK Rating)		ng)	-				
Product Finishing(Base)			White RAL 9016				
Materials of Optics			PC				
Materials of Housing			PA6				
Lifetime (hr)			50,000h				
Glow wire test (°C)			750°C				
Operating Temp. (°C)			-20°C ~40°C				
Storage Temp. (°C)			-20°C ~65°C				
Installation			Recessed				

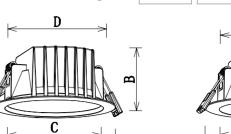


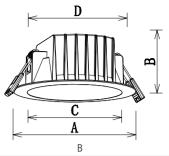












Measurement

Codo	Dimension(mm)				Si ()	Product Weight (Kg) Pacl		Package weight (Kg)		Carton	Qty/	20GP	40HQ
Code	Α	В	C	D	Size(mm)	N.W/PC	G.W/PC	N.W/CTN	G.W/CTN	Size(cm)	CTN	(pcs)	(pcs)
DL192-3-10W	115	50.5	81	86	106*48	0.18	0.23	8.2	12.3	39.5*39.5*31	45	22050	52200
DL191-3-10W	115	44.5	81	86	106*44.5	0.16	0.21	7.2	11.5	39.5*39.5*31	45	22050	52200

Driver Datasheet (Triac Dimmable)

	Total load wattage	10W				
	Output Voltage range	DC55-65V				
Output	Rated output current	115mA				
	Line Regulation	±5%				
	Setup, Rise Time	<0.5S				
	Flickering Index	-				
	Input Voltage	AC200-240V				
	Rated Input Voltage(V)	AC230V				
	Frequency	50HZ				
	Input Current	0.05A				
nput	Rated Input Current	0.04A				
	Power Factor	≥0.9				
	THD	-				
	Efficiency	≥80%				
	No load wattage	<0.5W				
Protection	Short circuit protection	PASS				
	Over voltage protection	PASS				
	Over temperature protection	PASS				
Safety &EMC	Withstand voltage	-				
	Isolation Resistance	-				
	Surge	IEC/EN61000-4-5(P<25W; L-N:500V)				
	EMC Emission	EN55015, EN61000-3-2				
	EMC Immunity	EN61000-4-2,3,4,5,6,8,11; EN61547				

Installation Procedure

WARNING

- 1.Switch off power supply before installation / maitenance.
- 2.Switch on only after complete installation and examination of the circuit.
- 3. Professional electrician for installation and maintenance only.
- 4.Input wire diameter ≥0.75mm²;
- 5. Product modification and improper installation are not valid for warranty!
- 6.Light source of the luminaire is non-user-replaceable, if it is damaged, the luminaire shall be destroyed.
- 7. Warning-risk of overheating or fire if the clearance distances are compromised!



Downlight with plug

